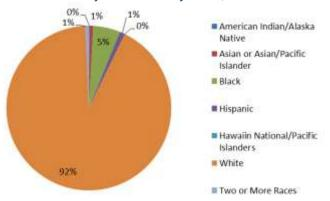
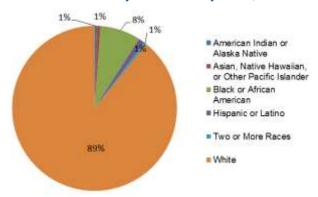
Secondary CTE is delivered through comprehensive high schools, county CTE centers, and multi-county CTE centers. Postsecondary CTE is delivered through the state's community and technical colleges. County CTE centers also provide postsecondary CTE instruction. The West Virginia Council for Community and Technical College Education delegates to the West Virginia Board of Education responsibility for the administration of federal funds under the Perkins Act.

Enrollment (most recent data available by state is reported)

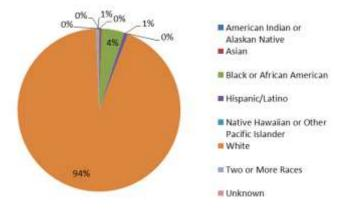
## All Secondary Enrollment by Race, FY 2012



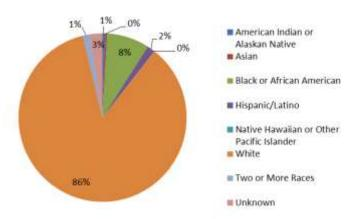
### 2-Year Postsecondary Enrollment by Race, Fall 2009



#### CTE Secondary Enrollment by Race, FY 2013



CTE Postsecondary Enrollment by Race, FY 2013



In FY 2013, 42,269 secondary and 23,028 postsecondary students participated in CTE. At the secondary level, 46% were female and 54% were male. At the postsecondary level, 61% were female and 39% were male.

# Perkins Funding

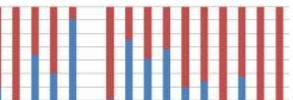
For FY 2014, West Virginia's Perkins state grant allocation was \$8,428,617, which was the same as FY 2013 and FY 2012. Of funds distributed to local recipients, 73% and 27% have traditionally been distributed to secondary and postsecondary programs, respectively.

# Performance Data for CTE Concentrators, FY 2013

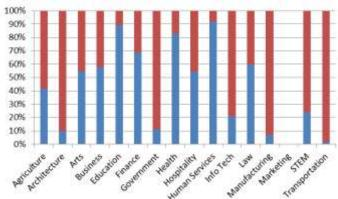
	Secondary		Postsecondary	
% passed the technical skill assessments aligned with industry standards	83%		88%	
% received an industry-recognized credential, certificate, or degree	97%		56%	
% placed or retained in postsecondary education, employment, military service, or advanced training	95%		77%	
	Male	Female	Male	Female
% of CTE students from underrepresented gender who participated in program nontraditional for that gender	41%	21%	14%	27%
% of CTE students from underrepresented gender who completed a program nontraditional for that gender	24%	16%	14%	30%

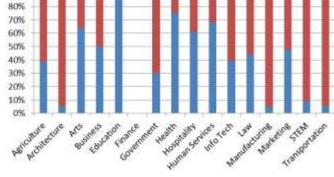
# Career Cluster Enrollment by Gender, FY 2013

Secondary (blue=female, red=male)









# Job Creation to 2018 by Career Cluster

The adjacent chart displays the expected number of jobs created (in thousands) in each of the 16 Career Clusters in West Virginia between 2008 and 2018, according to a report by Georgetown University.

## Sources

100%

90%

ACTE, CTE State Profiles, https://www.acteonline.org/stateprofiles/ Georgetown University, Career Clusters Report, http://cew.georgetown.edu/clusters NCES, Elementary/Secondary Education System, http://nces.ed.gov/ccd/elsi/, and College and Career Tables Library, Table 35d, http://nces.ed.gov/datalab/tableslibrary/viewtable.aspx?tableid=8603



14

12

10

8

6

4 2

0

New Jobs Created (thousands)

## State Contact

Ron Grimes, Special Asst. to the Asst. State Superintendent West Virginia Department of Education 1900 Kanawha Blvd. E., Bldg. 6, Rm. 221 Charleston, WV 25305

Phone: (304) 558-2348; Email: rgrimes@access.k12.wv.us