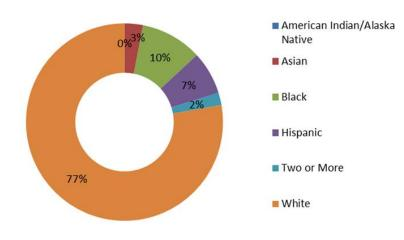
General Population (2014)¹



Fast Facts

Pennsylvania is expected to become a majorityminority state after 2060.²

27% of working families are low income.3

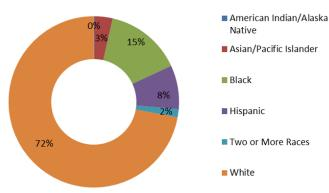
46% of minority working families are low income.³

44% of low-income working families are headed by a woman.⁴

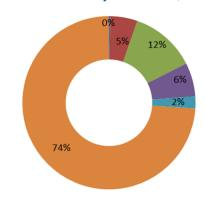
Median Hourly Wages ⁵	Male	Female
White	\$22	\$18
Black	\$18	\$17
Latino	\$16	\$14
Asian	\$24	\$19
Native American	N/A	N/A

General Student Population





4-Year Postsecondary Enrollment, Fall 2013⁷



Career and Technical Education

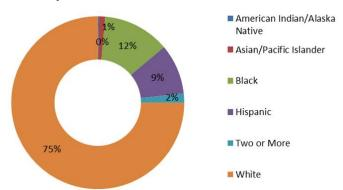
Secondary CTE is delivered through comprehensive high schools and regional technology centers. Postsecondary CTE is delivered through the state's community colleges.⁸

State CTE Contact

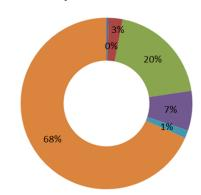
Cynthia Gross, Perkins Central Region Coordinator, Bureau of Career and Technical Education, Pennsylvania Dept. of Education, 333 Market Street, Harrisburg, PA 17023, (717) 772-4864, cygross@pa.gov

In FY 2014, 49% of secondary and 48% of postsecondary students enrolled in CTE were economically disadvantaged.9





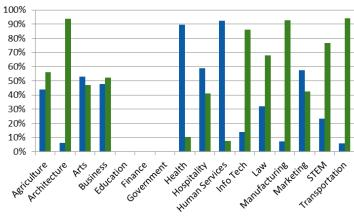
Postsecondary CTE Enrollment, FY 20149



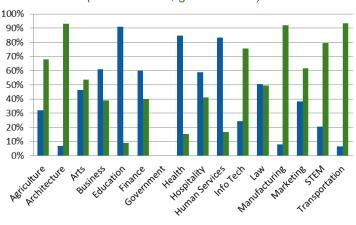
Career Clusters

Seven of the 16 career clusters in CTE lead to many high-skill, high-wage, and high-demand STEM related careers. These include: Agriculture, Architecture, Health, Information Technology, Manufacturing, STEM, and Transportation, Distribution, and Logistics. These career clusters contain programs that prepare students for nontraditional careers.

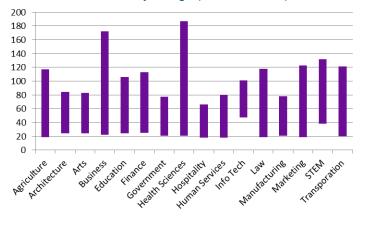
Secondary Enrollment, FY 20149 (blue = female, green = male)



Postsecondary Enrollment, FY 20149 (blue = female, green = male)



Median Salary Range (national, \$000)¹⁰



Fact Sheet Sources

http://www.census.gov/quickfacts/table/RHI225214/01

² https://cdn.americanprogress.org/wpcontent/uploads/2015/02/SOC-report1.pdf

³ http://www.workingpoorfamilies.org/indicators/ 4 http://www.workingpoorfamilies.org/wp-

content/uploads/2014/02/WPFP_Low-Income-Working-Mothers-Report_021214.pdf

http://nationalequityatlas.org/data-summaries

⁶ http://nces.ed.gov/ccd/elsi/tableGenerator.aspx

⁷ http://nces.ed.gov/programs/digest/d14/tables/dt14_306.60.asp

https://www.acteonline.org/stateprofiles/;

⁹ https://perkins.ed.gov/pims/DataExplorer (race not available for clusters)

10 http://www.bls.gov/careeroutlook/2015/article/career-clusters.htm