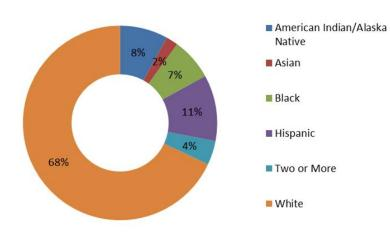
General Population (2014)¹



Fast Facts

Oklahoma is expected to become a majority-minority state in 2046.²

38% of working families are low income.3

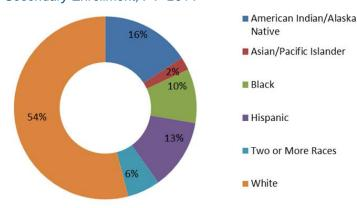
49% of minority working families are low income.3

36% of low-income working families are headed by a woman.⁴

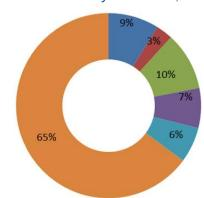
Median Hourly Wages ⁵	Male	Female
White	\$20	\$15
Black	\$15	\$14
Latino	\$12	\$11
Asian	\$19	\$13
Native American	\$16	\$14

General Student Population





4-Year Postsecondary Enrollment, Fall 2013⁷



Career and Technical Education

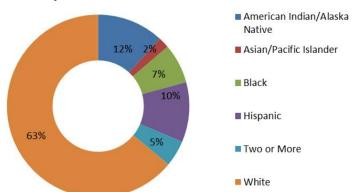
Secondary CTE is delivered through comprehensive high schools, area technology centers, and skills centers. Postsecondary CTE is delivered through the state's community and technical colleges and the aforementioned area technology centers. The Oklahoma Department of Career and Technology Education is the designated Perkins-eligible agency.⁸

State CTE Contact

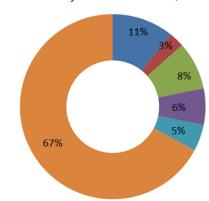
Jeremy L. Zweiacker, Coordinator Carl Perkins—Monitoring & Nontraditional, careertech, 1500 West Seventh Avenue, Stillwater, OK 74074-4398, (405) 743.6881, jeremy.zweiacker@careertech.ok.gov

In FY 2014, 34% of secondary and 2% of postsecondary students enrolled in CTE were economically disadvantaged.⁹





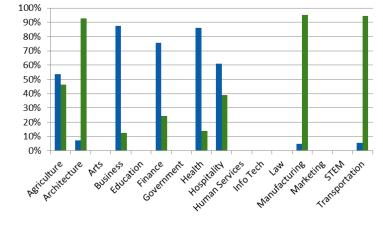
Postsecondary CTE Enrollment, FY 20149



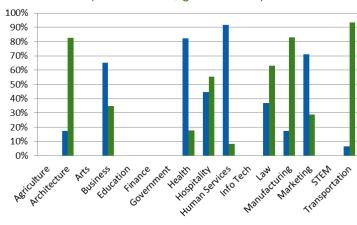
Career Clusters

Seven of the 16 career clusters in CTE lead to many high-skill, high-wage, and high-demand STEM related careers. These include: Agriculture, Architecture, Health, Information Technology, Manufacturing, STEM, and Transportation, Distribution, and Logistics. These career clusters contain programs that prepare students for nontraditional careers.

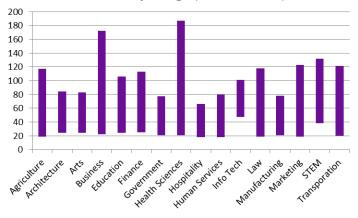
Secondary Enrollment, FY 2014⁹ (blue = female, green = male)



Postsecondary Enrollment, FY 2014⁹ (blue = female, green = male)



Median Salary Range (national, \$000)¹⁰



Fact Sheet Sources

- http://www.census.gov/quickfacts/table/RHI225214/01
- https://cdn.americanprogress.org/wp-content/uploads/2015/02/SOC-report1.pdf
- ³ http://www.workingpoorfamilies.org/indicators/
- ⁴ http://www.workingpoorfamilies.org/wp-content/uploads/2014/02/WPFP_Low-Income-Working-Mothers-Report_021214.pdf
- ⁵ http://nationalequityatlas.org/data-summaries
- ⁶ http://nces.ed.gov/ccd/elsi/tableGenerator.aspx
- ⁷ http://nces.ed.gov/programs/digest/d14/tables/dt14_306.60.asp
- ⁸ https://www.acteonline.org/stateprofiles/;
- https://perkins.ed.gov/pims/DataExplorer (race not available for clusters)
- 10 http://www.bls.gov/careeroutlook/2015/article/career-clusters.htm