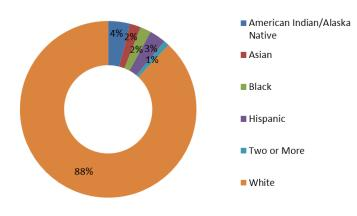
General Population (2014)¹



Fast Facts

North Dakota is expected to become a majorityminority state after 2060.²

24% of working families are low income.3

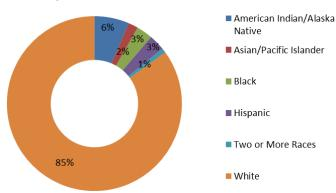
54% of minority working families are low income.³

42% of low-income working families are headed by a woman.⁴

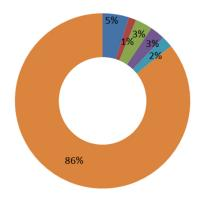
Median Hourly Wages ⁵	Male	Female
White	\$20	\$15
Black	N/A	N/A
Latino	N/A	N/A
Asian	N/A	N/A
Native American	\$15	\$14

General Student Population





4-Year Postsecondary Enrollment, Fall 2013⁷



Career and Technical Education

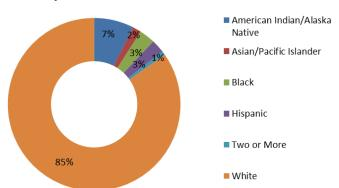
The North Dakota Department of Career and Technical Education administers Perkins IV implementation at the secondary and postsecondary level, as well as state-funded career and technical education programs.⁸

State CTE Contact

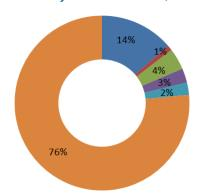
Debra Huber, Administrator, Educ. Equity/Priv. Psec. Inst., ND State Board for Voc. & Tech. Ed., 600 E. Boulevard Ave., Dept. 270, Bismarck, ND 58505, (701) 328-2678, dehuber@nd.gov

In FY 2014, 29% of secondary and 29% of postsecondary students enrolled in CTE were economically disadvantaged.⁹





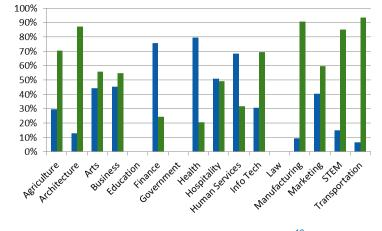
Postsecondary CTE Enrollment, FY 20149



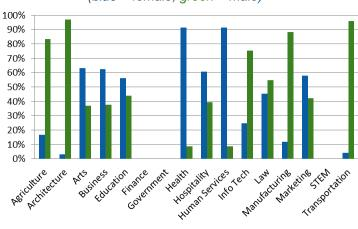
Career Clusters

Seven of the 16 career clusters in CTE lead to many high-skill, high-wage, and high-demand STEM related careers. These include: Agriculture, Architecture, Health, Information Technology, Manufacturing, STEM, and Transportation, Distribution, and Logistics. These career clusters contain programs that prepare students for nontraditional careers.

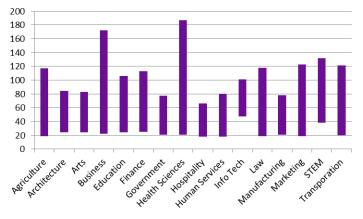
Secondary Enrollment, FY 2014⁹ (blue = female, green = male)



Postsecondary Enrollment, FY 2014⁹ (blue = female, green = male)



Median Salary Range (national, \$000)¹⁰



Fact Sheet Sources

- ¹ http://www.census.gov/quickfacts/table/RHI225214/01
- ² https://cdn.americanprogress.org/wp-content/uploads/2015/02/SOC-report1.pdf
- ³ http://www.workingpoorfamilies.org/indicators/
- http://www.workingpoorfamilies.org/wp-
- content/uploads/2014/02/WPFP_Low-Income-Working-Mothers-Report_021214.pdf
- ⁵ http://nationalequityatlas.org/data-summaries
- 6 http://nces.ed.gov/ccd/elsi/tableGenerator.aspx
- ⁷ http://nces.ed.gov/programs/digest/d14/tables/dt14_306.60.asp
- ⁸ https://www.acteonline.org/stateprofiles/;
- ⁹ https://perkins.ed.gov/pims/DataExplorer (race not available for clusters)
- 10 http://www.bls.gov/careeroutlook/2015/article/career-clusters.htm