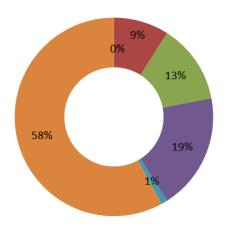


General Population (2014)¹



- American Indian/Alaska Native
- Asian
- Black
- Hispanic
- Two or More
- White

Fast Facts

New Jersey is expected to become a majorityminority state in 2040.²

23% of working families are low income.³

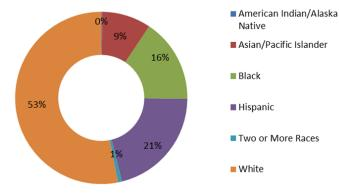
33% of minority working families are low income.³

43% of low-income working families are headed by a woman. $\!\!\!^4$

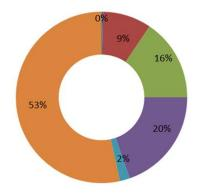
Median Hourly Wages ⁵	Male	Female
White	\$31	\$24
Black	\$21	\$20
Latino	\$17	\$15
Asian	\$34	\$28
Native American	N/A	N/A

General Student Population

Secondary Enrollment, FY 2014⁶



4-Year Postsecondary Enrollment, Fall 2013⁷



Career and Technical Education

At the secondary level, CTE is delivered through comprehensive high schools and county vocational-technical schools. At the postsecondary level, CTE is delivered through the state's community colleges.⁸

State CTE Contact

Marie Barry, Assistant Division Director, Office of Career Readiness, NJ Department of Education, PO Box 500, Trenton, NJ 08625, (609) 633-0665, marie.barry@doe.state.nj.us

In FY 2014, 43% of secondary and 44% of postsecondary students enrolled in CTE were economically disadvantaged.⁹

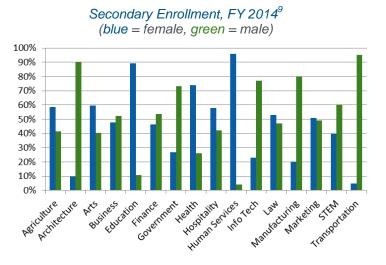
Secondary CTE Enrollment, FY 2014⁹



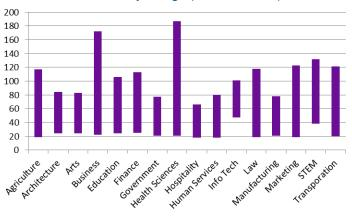


Career Clusters

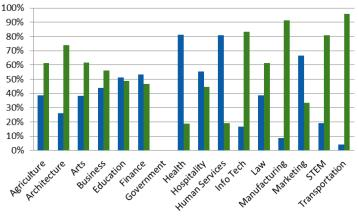
Seven of the 16 career clusters in CTE lead to many high-skill, high-wage, and high-demand STEM related careers. These include: Agriculture, Architecture, Health, Information Technology, Manufacturing, STEM, and Transportation, Distribution, and Logistics. These career clusters contain programs that prepare students for nontraditional careers.



Median Salary Range (national, \$000)¹⁰



Postsecondary Enrollment, FY 2014⁹ (blue = female, green = male)



Fact Sheet Sources

¹ http://www.census.gov/quickfacts/table/RHI225214/01

² https://cdn.americanprogress.org/wp-

content/uploads/2015/02/SOC-report1.pdf

³ http://www.workingpoorfamilies.org/indicators/

⁴ http://www.workingpoorfamilies.org/wp-

content/uploads/2014/02/WPFP_Low-Income-Working-Mothers-Report_021214.pdf

⁵ http://nationalequityatlas.org/data-summaries

⁶ http://nces.ed.gov/ccd/elsi/tableGenerator.aspx

⁷ http://nces.ed.gov/programs/digest/d14/tables/dt14_306.60.asp ⁸ https://www.acteonline.org/stateprofiles/;

⁹ https://perkins.ed.gov/pims/DataExplorer (race not available for clusters)

⁰ http://www.bls.gov/careeroutlook/2015/article/career-clusters.htm