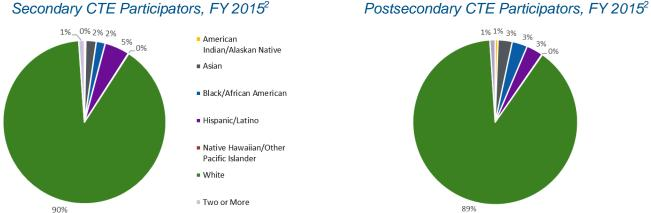


Career and Technical Education

At the secondary level, CTE is delivered through comprehensive high schools, career and technical centers, and standalone career academies. At the postsecondary level, CTE is delivered through the Community College System of New Hampshire and the Thompson School, associated with the University of New Hampshire.¹

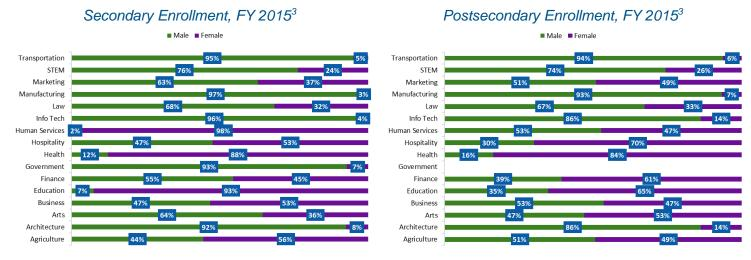
Secondary CTE Participators, FY 2015²



In FY 2015, 27% of secondary and 37% of postsecondary students enrolled in CTE were economically disadvantaged.²

Career Clusters

Seven of the 16 career clusters in CTE lead to high-skill, high-wage, and high-demand STEM-related careers. These clusters include Agriculture, Architecture, Health, Information Technology, Manufacturing, STEM, and Transportation, Distribution, and Logistics and contain programs that prepare students for nontraditional careers.



Middle-Skill and STEM Jobs

The pipeline to middle-skill and STEM jobs loses young people at every level of the education system. Thus, the supply of sufficiently trained workers will not meet the demand of key industries.

Fast Facts

From 2014 to 2024...

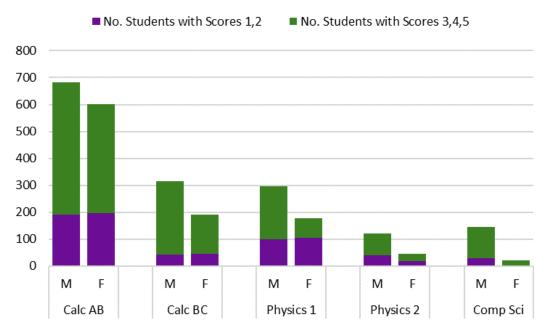
- Computing jobs will grow by 22%.⁴
- Engineering jobs will grow by 7%.⁴
- Advanced manufacturing jobs will grow by 11%.⁴
- Of all job openings, 49% will require training at the middle skill-level.⁵

Yet...

- 22% of students who enter an associate's degree program graduate.⁴
- **69%** of students who enter a bachelor's degree program graduate.⁴
- 43% of workers are trained to the middle-skill level.⁵

2016 AP Test Taking and Passing⁶

Students pursuing careers in STEM, particularly computer science and engineering, must become academically prepared early in their educational trajectory.⁷



For New Hampshire, in 2016, college-bound female students earned an average math SAT score of **514**, compared to **550** for male students.⁸

State CTE Contact

Courtney Ritchings, New Hampshire Dept. of Education, 21 South Fruit St., Suite 20, Concord, NH 03301, (603) 271-3867, courtney.ritchings@doe.nh.gov

Data Sources (retrieved April 2017)

- ¹ https://www.acteonline.org/stateprofiles/
- ² https://perkins.ed.gov/pims/DataExplorer/CTEParticipant
- ³ https://perkins.ed.gov/pims/DataExplorer/CTEConcentrator (race not available for clusters)
- ⁴ http://vitalsigns.changetheequation.org/
- ⁵ http://www.nationalskillscoalition.org/state-policy/fact-sheets
- ⁶ https://research.collegeboard.org/programs/ap/data/participation/ap-2016
- ⁷ http://ieeexplore.ieee.org/document/1264690/
- ⁸ https://reports.collegeboard.org/sat-suite-program-results/class-of-2016-results/state-reports