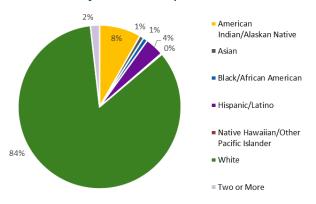
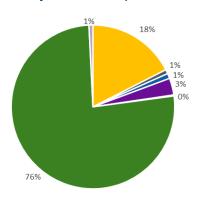
Career and Technical Education

Secondary CTE is delivered through comprehensive high schools. Postsecondary CTE is delivered through colleges of technology, which serve as the 2-year college/career training arm of several universities, community colleges, tribal colleges, and 4-year institutions that offer associate degrees and certificates. The Office of the Commissioner of Higher Education has the overall responsibility for administration of Perkins funds.¹

Secondary CTE Participators, FY 2015²



Postsecondary CTE Participators, FY 2015²

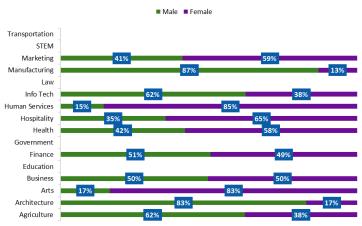


In FY 2015, **5%** of secondary and **50%** of postsecondary students enrolled in CTE were economically disadvantaged.²

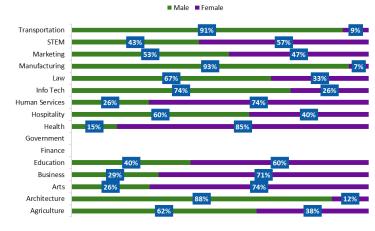
Career Clusters

Seven of the 16 career clusters in CTE lead to high-skill, high-wage, and high-demand STEM-related careers. These clusters include Agriculture, Architecture, Health, Information Technology, Manufacturing, STEM, and Transportation, Distribution, and Logistics and contain programs that prepare students for nontraditional careers.

Secondary Enrollment, FY 2015³



Postsecondary Enrollment, FY 2015³



Middle-Skill and STEM Jobs

The pipeline to middle-skill and STEM jobs loses young people at every level of the education system. Thus, the supply of sufficiently trained workers will not meet the demand of key industries.

Fast Facts

From 2014 to 2024...

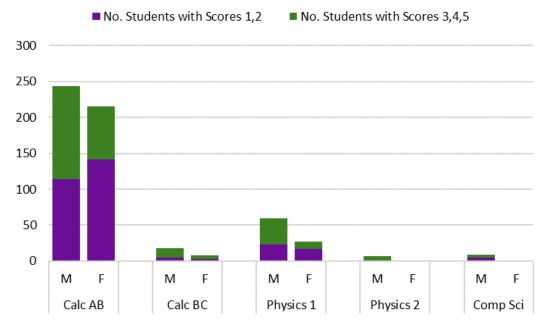
- Computing jobs will grow by 21%.⁴
- Engineering jobs will grow by 23%.⁴
- Advanced manufacturing jobs will grow by 23%.⁴
- Of all job openings, 50% will require training at the middle skill-level.⁵

Yet...

- 25% of students who enter an associate's degree program graduate.⁴
- 46% of students who enter a bachelor's degree program graduate.⁴
- 47% of workers are trained to the middle-skill level.⁵

2016 AP Test Taking and Passing⁶

Students pursuing careers in STEM, particularly computer science and engineering, must become academically prepared early in their educational trajectory.⁷



For Montana, in 2016, college-bound female students earned an average math SAT score of **542**, compared to **577** for male students.⁸

State CTE Contact

Erik Rose, Compliance and Workforce Data Analyst, Montana University System, 2500 Broadway, P.O. Box 203201, Helena, MT 59620-3201, (406) 444-0313, erose@montana.edu

Data Sources (retrieved April 2017)

- ¹ https://www.acteonline.org/stateprofiles/
- ² https://perkins.ed.gov/pims/DataExplorer/CTEParticipant
- ³ https://perkins.ed.gov/pims/DataExplorer/CTEConcentrator (race not available for clusters)
- ⁴ http://vitalsigns.changetheequation.org/
- ⁵ http://www.nationalskillscoalition.org/state-policy/fact-sheets
- ⁶ https://research.collegeboard.org/programs/ap/data/participation/ap-2016
- ⁷ http://ieeexplore.ieee.org/document/1264690/
- ⁸ https://reports.collegeboard.org/sat-suite-program-results/class-of-2016-results/state-reports