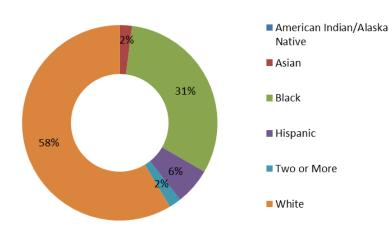
General Population (2014)¹



Fast Facts

Louisiana is expected to become a majority-minority state in 2039.²

36% of working families are low income.3

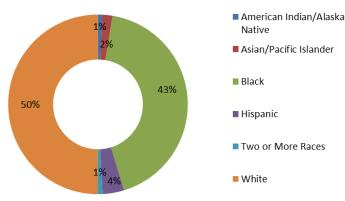
53% of minority working families are low income.³

53% of low-income working families are headed by a woman.⁴

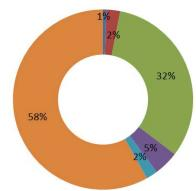
Median Hourly Wages ⁵	Male	Female
White	\$22	\$17
Black	\$15	\$12
Latino	\$15	\$14
Asian	\$20	\$14
Native American	\$19	\$12

General Student Population





4-Year Postsecondary Enrollment, Fall 2013⁷



Career and Technical Education

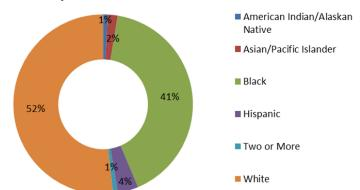
At the secondary level, CTE is delivered through comprehensive high schools and area CTE centers that provide supplemental academic and career training to students from the local school district. At the postsecondary level, CTE is delivered through the Louisiana Community and Technical College System, which offers programs on nearly 50 campuses statewide.⁸

State CTE Contact

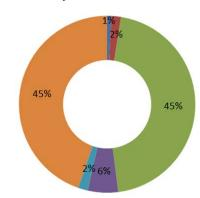
David Helveston, Lousiana Comm. & Tech. College System, 265 S. Foster Dr., Baton Rouge, LA 70806, (225) 308-4420, davidhelveston@lctcs.edu

In FY 2014, 56% of secondary and 59% of postsecondary students enrolled in CTE were economically disadvantaged.⁹





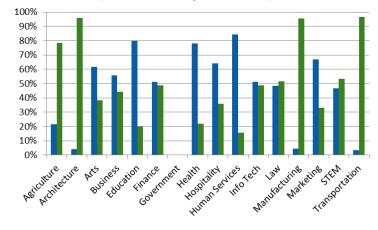
Postsecondary CTE Enrollment, FY 20149



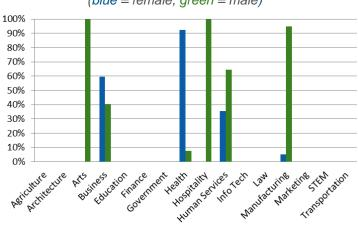
Career Clusters

Seven of the 16 career clusters in CTE lead to many high-skill, high-wage, and high-demand STEM related careers. These include: Agriculture, Architecture, Health, Information Technology, Manufacturing, STEM, and Transportation, Distribution, and Logistics. These career clusters contain programs that prepare students for nontraditional careers.

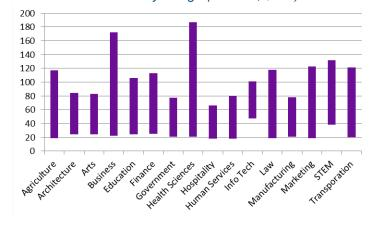
Secondary Enrollment, FY 2014⁹ (blue = female, green = male)



Postsecondary Enrollment, FY 2014⁹ (blue = female, green = male)



Median Salary Range (national, \$000)¹⁰



Fact Sheet Sources

- ¹ http://www.census.gov/quickfacts/table/RHI225214/01
- https://cdn.americanprogress.org/wp-content/uploads/2015/02/SOC-report1.pdf
- ³ http://www.workingpoorfamilies.org/indicators/
- ⁴ http://www.workingpoorfamilies.org/wp-content/uploads/2014/02/WPFP_Low-Income-Working-Mothers-Report_021214.pdf
- ⁵ http://nationalequityatlas.org/data-summaries
- ⁶ http://nces.ed.gov/ccd/elsi/tableGenerator.aspx
- http://nces.ed.gov/programs/digest/d14/tables/dt14_306.60.asp
- https://www.acteonline.org/stateprofiles/;
- https://perkins.ed.gov/pims/DataExplorer (race not available for clusters)
- 10 http://www.bls.gov/careeroutlook/2015/article/career-clusters.htm