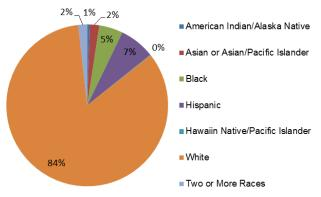
At the secondary level, CTE is delivered through comprehensive high schools, some of which partner with local community colleges. At the postsecondary level, CTE is delivered through area community colleges, with each school serving a multi-county area that may vary in size from 4 to 12 counties. The lowa State Board of Education administers Perkins funds.

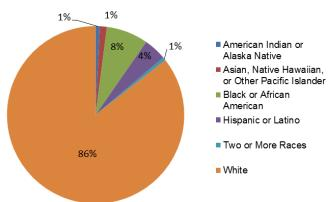
### Enrollment

In FY 2012, 94,828 secondary and 49,205 postsecondary students participated in CTE. At the secondary level, 45% were female and 55% were male. At the postsecondary level, 60% were female and 40% were male.

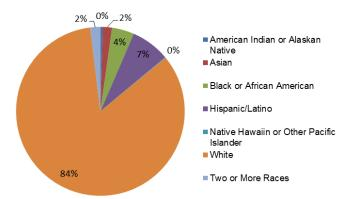
### All Secondary Enrollment by Race, FY 2011



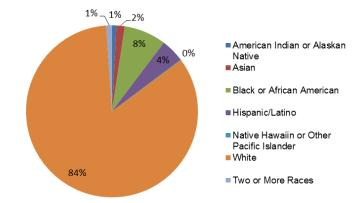
#### 2-Year Postsecondary Enrollment by Race, Fall 2009



#### CTE Secondary Enrollment by Race, FY 2012



CTE Postsecondary Enrollment by Race, FY 2012



# Perkins Funding

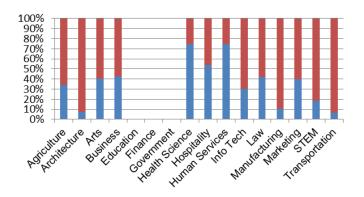
For FY 2014, Iowa's Perkins state grant allocation is estimated to be \$11,963,946, which is the same as FY 2013 and FY 2012. Based on past years, of funds distributed to local recipients, 51% and 49% are expected to be distributed to secondary and postsecondary programs, respectively.

### Performance Data for CTE Concentrators, FY 2012

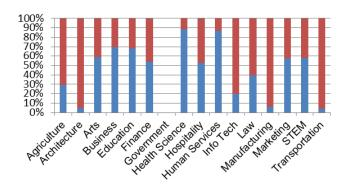
	Secondary		Postsecondary	
% passed the technical skill assessments aligned with industry standards	91%		92%	
% received an industry-recognized credential, certificate, or degree	93%		34%	
% placed or retained in postsecondary education, employment, military service, or advanced training	88%		65%	
	Male	Female	Male	Female
% of CTE students from underrepresented gender who participated in program nontraditional for that gender	65%	41%	11%	24%
% of CTE students from underrepresented gender who completed a program nontraditional for that gender	79%	32%	12%	50%

## Career Cluster Enrollment by Gender

Secondary (blue=female, red=male)



### Postsecondary (blue=female, red=male)



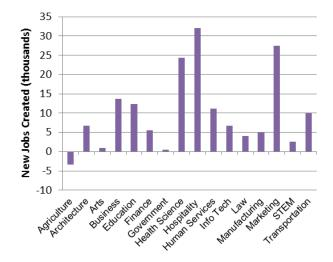
# Job Creation to 2018 by Career Cluster

The adjacent chart displays the expected number of jobs created (in thousands) in each of the 16 Career Clusters in lowa between 2008 and 2018, according to a report by Georgetown University.

### Sources

ACTE, CTE State Profiles,
https://www.acteonline.org/stateprofiles/
Georgetown University, Career Clusters Report,
http://cew.georgetown.edu/clusters
NCES, Elementary/Secondary Education System,
http://nces.ed.gov/ccd/elsi/, and College and Career Tables
Library, Table 35d,
http://nces.ed.gov/datalab/tableslibrary/viewtable.aspx?tableid=8

Perkins Collaborative Resource Network, Consolidated Annual Reports, http://cte.ed.gov/accountability/reports.cfm, and Perkins Allocations, http://cte.ed.gov/perkinsimplementation/nrg.cfm



### State Contact

Jeanette Thomas, Equity/Perkins Consultant lowa Department of Education Grimes State Office Building 400 East 14th Street, Des Moines, IA 50319-0146 Phone: (515) 281-3636; Email: jeanette.thomas@iowa.gov