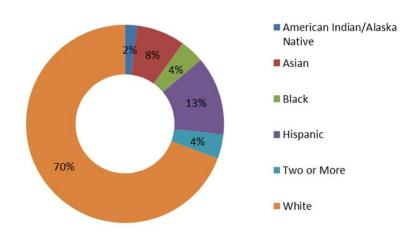
General Population (2014)¹



Fast Facts

Washington is expected to become a majority-minority state in 2056.²

28% of working families are low income.3

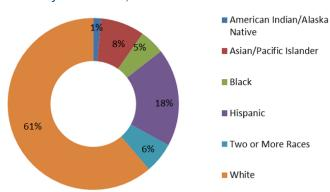
41% of minority working families are low income.3

34% of low-income working families are headed by a woman.⁴

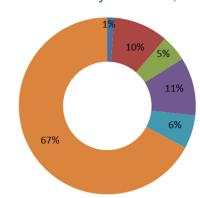
Median Hourly Wages ⁵	Male	Female
White	\$26	\$20
Black	\$20	\$18
Latino	\$15	\$13
Asian	\$25	\$19
Native American	\$21	\$19

General Student Population





4-Year Postsecondary Enrollment, Fall 2013⁷



Career and Technical Education

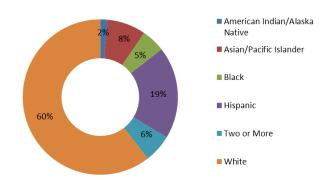
At the secondary level, CTE is delivered through comprehensive high schools as well as Skills Centers. At the postsecondary level, CTE is delivered through the state's community and technical colleges.⁸

State CTE Contact

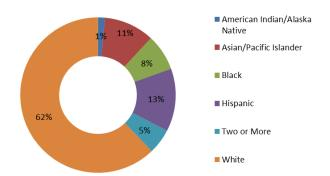
Terri Colbert, Vocational Edu. Prog. Specialist, Workforce Training & Edu. Coord. Board, PO Box 43105, Olympia, WA 98504-2495, (260) 586-3321, tcolbert@wtb.wa.gov

In FY 2014, 46% of secondary and 27% of postsecondary students enrolled in CTE were economically disadvantaged.⁹

Secondary CTE Enrollment, FY 20149



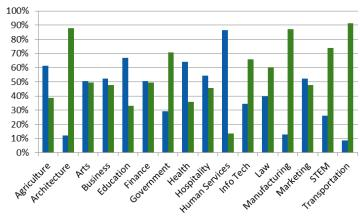
Postsecondary CTE Enrollment, FY 20149



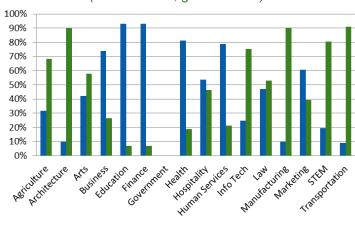
Career Clusters

Seven of the 16 career clusters in CTE lead to many high-skill, high-wage, and high-demand STEM related careers. These include: Agriculture, Architecture, Health, Information Technology, Manufacturing, STEM, and Transportation, Distribution, and Logistics. These career clusters contain programs that prepare students for nontraditional careers.

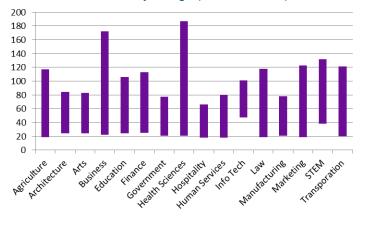
Secondary Enrollment, FY 2014⁹ (blue = female, green = male)



Postsecondary Enrollment, FY 2014⁹ (blue = female, green = male)



Median Salary Range (national, \$000)¹⁰



Fact Sheet Sources

1 http://www.census.gov/quickfacts/table/RHI225214/01

² https://cdn.americanprogress.org/wp-content/uploads/2015/02/SOC-report1.pdf

³ http://www.workingpoorfamilies.org/indicators/

http://www.workingpoorfamilies.org/mdicat

content/uploads/2014/02/WPFP_Low-Income-Working-Mothers-Report_021214.pdf

⁵ http://nationalequityatlas.org/data-summaries

⁶ http://nces.ed.gov/ccd/elsi/tableGenerator.aspx

7 http://nces.ed.gov/programs/digest/d14/tables/dt14_306.60.asp

8 https://www.acteonline.org/stateprofiles/;

https://perkins.ed.gov/pims/DataExplorer (race not available for clusters)

¹⁰ http://www.bls.gov/careeroutlook/2015/article/career-clusters.htm