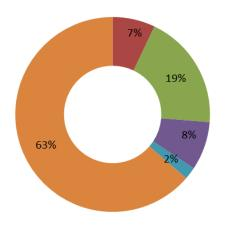


General Population (2014)¹



- American Indian/Alaska Native
- Asian
- Black
- Hispanic
- Two or More
- White

Fast Facts

Virginia is expected to become a majority-minority state in 2046.²

25% of working families are low income.³

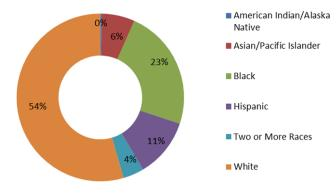
34% of minority working families are low income.³

44% of low-income working families are headed by a woman.⁴

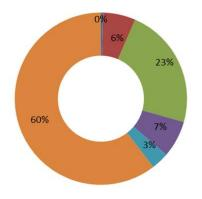
Median Hourly Wages ⁵	Male	Female
White	\$26	\$20
Black	\$19	\$16
Latino	\$16	\$15
Asian	\$30	\$23
Native American	\$21	\$19

General Student Population

Secondary Enrollment, FY 2014⁶



4-Year Postsecondary Enrollment, Fall 2013⁷



Career and Technical Education

Secondary CTE is delivered through comprehensive high schools, area technical high schools and career centers, regional career and technical centers, and STEM academies and health sciences academies. Postsecondary CTE is delivered through the state's community college system.⁸

State CTE Contact

Lolita B. Hall, Director, Office of CTE, Virginia Dept. of Education, 101 N. 14th Street, P.O. Box 2120, Richmond, VA 23219, (804) 225-2051, LB.Hall@doe.virginia.gov

In FY 2014, 37% of secondary and 50% of postsecondary students enrolled in CTE were economically disadvantaged.9

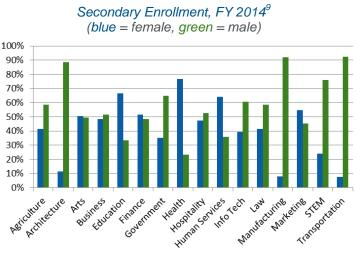
Secondary CTE Enrollment, FY 2014⁹



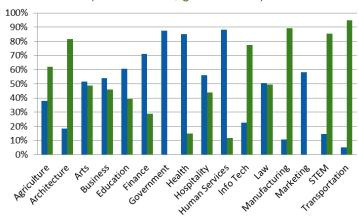


Career Clusters

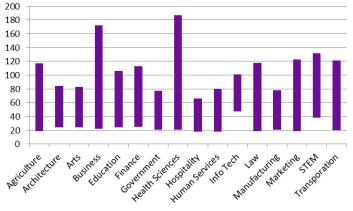
Seven of the 16 career clusters in CTE lead to many high-skill, high-wage, and high-demand STEM related careers. These include: Agriculture, Architecture, Health, Information Technology, Manufacturing, STEM, and Transportation, Distribution, and Logistics. These career clusters contain programs that prepare students for nontraditional careers.







Median Salary Range (national, \$000)¹⁰



Fact Sheet Sources

- ¹ http://www.census.gov/quickfacts/table/RHI225214/01 ² https://cdn.americanprogress.org/wp-
- content/uploads/2015/02/SOC-report1.pdf
- ³ http://www.workingpoorfamilies.org/indicators/
- ⁴ http://www.workingpoorfamilies.org/wp-
- content/uploads/2014/02/WPFP_Low-Income-Working-Mothers-Report_021214.pdf
- http://nationalequityatlas.org/data-summaries
- ⁶ http://nces.ed.gov/ccd/elsi/tableGenerator.aspx
- ⁷ http://nces.ed.gov/programs/digest/d14/tables/dt14_306.60.asp
- https://www.acteonline.org/stateprofiles/;
- ⁹ https://perkins.ed.gov/pims/DataExplorer (race not available for clusters)
- ¹⁰ http://www.bls.gov/careeroutlook/2015/article/career-clusters.htm