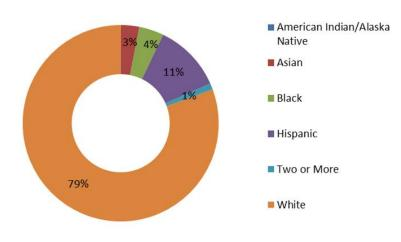
General Population (2014)¹



Fast Facts

Nebraska is expected to become a majorityminority state after 2060.²

32% of working families are low income.3

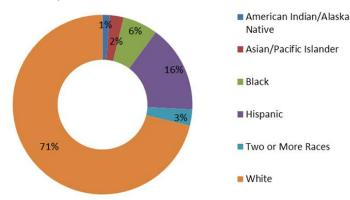
55% of minority working families are low income.3

38% of low-income working families are headed by a woman.⁴

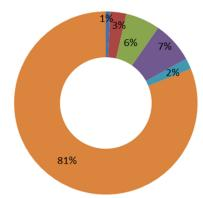
Median Hourly Wages ⁵	Male	Female
White	\$20	\$16
Black	\$15	\$12
Latino	\$13	\$12
Asian	\$19	\$14
Native American	N/A	N/A

General Student Population





4-Year Postsecondary Enrollment, Fall 2013⁷



Career and Technical Education

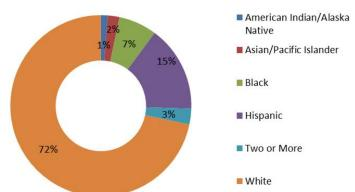
At the secondary level, CTE is delivered through comprehensive high schools. At the postsecondary level, CTE is delivered through the state's community college system. The Nebraska Department of Education is designated as the state agency responsible for the administration of Perkins funds.⁸

State CTE Contact

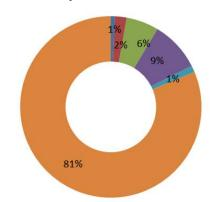
Richard Katt, State Director, CTE, Nebraska Department of Education, 301 Centennial Mall South, P.O. Box 94987, Lincoln, NE 68509-4987, (402) 471-4808, rich.katt@nebraska.gov

In FY 2014, 41% of secondary and 30% of postsecondary students enrolled in CTE were economically disadvantaged.⁹





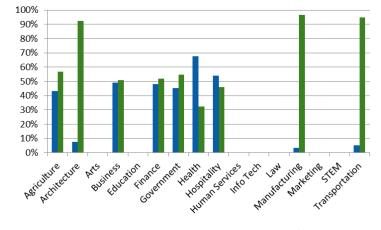
Postsecondary CTE Enrollment, FY 20149



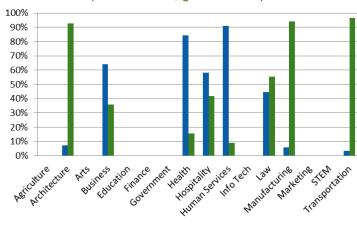
Career Clusters

Seven of the 16 career clusters in CTE lead to many high-skill, high-wage, and high-demand STEM related careers. These include: Agriculture, Architecture, Health, Information Technology, Manufacturing, STEM, and Transportation, Distribution, and Logistics. These career clusters contain programs that prepare students for nontraditional careers.

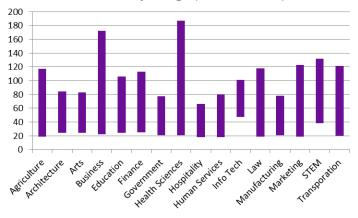
Secondary Enrollment, FY 2014⁹ (blue = female, green = male)



Postsecondary Enrollment, FY 2014⁹ (blue = female, green = male)



Median Salary Range (national, \$000)¹⁰



Fact Sheet Sources

- ¹ http://www.census.gov/quickfacts/table/RHI225214/01
- https://cdn.americanprogress.org/wp-content/uploads/2015/02/SOC-report1.pdf
- ³ http://www.workingpoorfamilies.org/indicators/
- 4 http://www.workingpoorfamilies.org/wp-content/uploads/2014/02/WPFP_Low-Income-Working-Mothers-Report_021214.pdf
- ⁵ http://nationalequityatlas.org/data-summaries
- ⁶ http://nces.ed.gov/ccd/elsi/tableGenerator.aspx
- ⁷ http://nces.ed.gov/programs/digest/d14/tables/dt14_306.60.asp
- ⁸ https://www.acteonline.org/stateprofiles/;
- https://perkins.ed.gov/pims/DataExplorer (race not available for clusters)
- 10 http://www.bls.gov/careeroutlook/2015/article/career-clusters.htm