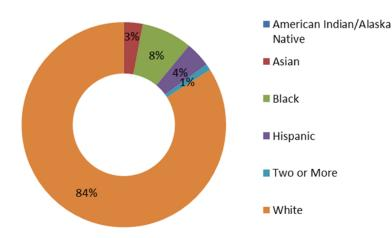
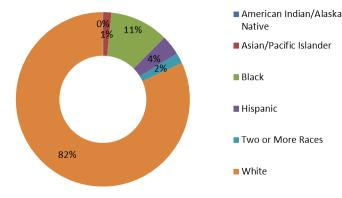


General Population (2014)¹



General Student Population

Secondary Enrollment, FY 2014⁶



Fast Facts

Kentucky is expected to become a majorityminority state after 2060.²

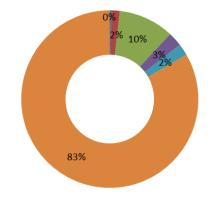
34% of working families are low income.³

49% of minority working families are low income.³

43% of low-income working families are headed by a woman. $\!\!\!^4$

Median Hourly Wages⁵	Male	Female
White	\$20	\$15
Black	\$15	\$14
Latino	\$11	\$12
Asian	\$24	\$17
Native American	N/A	N/A

4-Year Postsecondary Enrollment, Fall 2013⁷



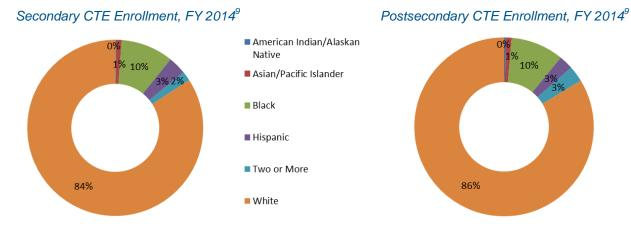
Career and Technical Education

At the secondary level, CTE is delivered through comprehensive high schools and area technology centers (including a virtual area technology center). At the postsecondary level, CTE is offered through the Kentucky Community and Technical College System and several universities that offer associate's degrees.⁸

State CTE Contact

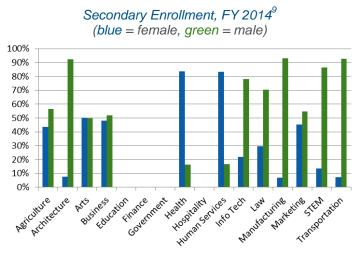
Debbie Seider, Kentucky Department of Education, Office of Career and Technical Education, 500 Mero Street CPT-20th Floor, Frankfort, KY 40601, (502) 564-4286, Debbie.seider@education.ky.gov

In FY 2014, 53% of secondary and 61% of postsecondary students enrolled in CTE were economically disadvantaged.⁹

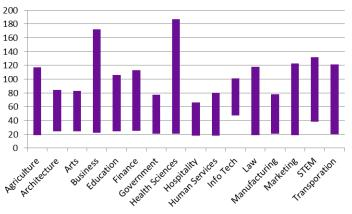


Career Clusters

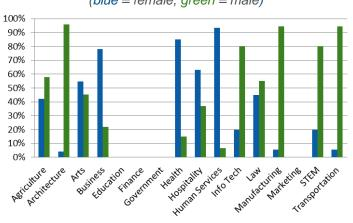
Seven of the 16 career clusters in CTE lead to many high-skill, high-wage, and high-demand STEM related careers. These include: Agriculture, Architecture, Health, Information Technology, Manufacturing, STEM, and Transportation, Distribution, and Logistics. These career clusters contain programs that prepare students for nontraditional careers.



Median Salary Range (national, \$000)¹⁰



Postsecondary Enrollment, FY 2014⁹ (blue = female, green = male)



Fact Sheet Sources

¹ http://www.census.gov/quickfacts/table/RHI225214/01 ² https://cdn.americanprogress.org/wp-

content/uploads/2015/02/SOC-report1.pdf

- ³ http://www.workingpoorfamilies.org/indicators/
- ⁴ http://www.workingpoorfamilies.org/wp-

content/uploads/2014/02/WPFP_Low-Income-Working-Mothers-Report_021214.pdf

- ⁵ http://nationalequityatlas.org/data-summaries
- ⁶ http://nces.ed.gov/ccd/elsi/tableGenerator.aspx
- ⁷ http://nces.ed.gov/programs/digest/d14/tables/dt14_306.60.asp
 ⁸ https://www.acteonline.org/stateprofiles/;
- ⁹ https://perkins.ed.gov/pims/DataExplorer (race not available for clusters)

¹⁰ http://www.bls.gov/careeroutlook/2015/article/career-clusters.htm