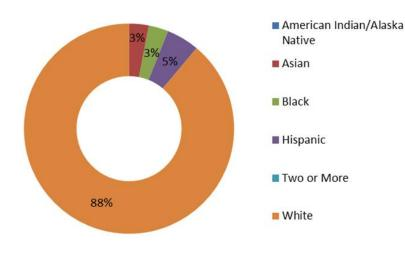
General Population (2014)¹



Fast Facts

lowa is expected to become a majority-minority state after 2060.²

41% of working families are low income.3

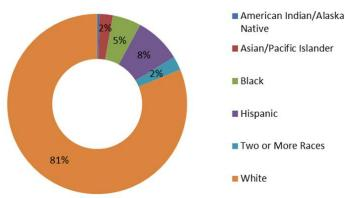
28% of minority working families are low income.³

45% of low-income working families are headed by a woman.⁴

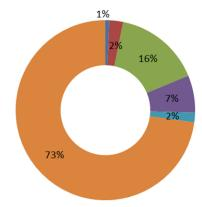
Median Hourly Wages ⁵	Male	Female
White	\$24	\$19
Black	\$17	\$16
Latino	\$15	\$14
Asian	\$25	\$20
Native American	\$17	\$15

General Student Population





4-Year Postsecondary Enrollment, Fall 2013⁷



Career and Technical Education

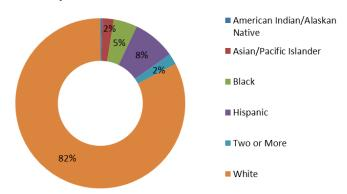
At the secondary level, CTE is delivered through comprehensive high schools, some of which partner with local community colleges. At the postsecondary level, CTE is delivered through area community colleges, with each school serving a multi-county area that may vary in size from 4 to 12 counties.⁸

State CTE Contact

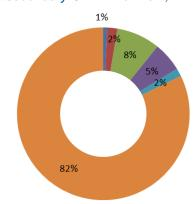
Jeannette Thomas, Equity/Perkins Consultant, Iowa Department of Education, Grimes State Office Building, Des Moines, IA 50319, (515) 281-3636, Jeanette.Thomas@iowa.gov

In FY 2014, 37% of secondary and 51% of postsecondary students enrolled in CTE were economically disadvantaged.⁹





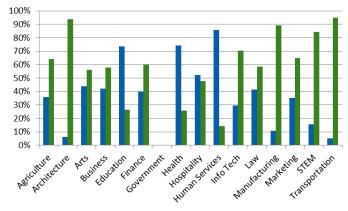
Postsecondary CTE Enrollment, FY 20149



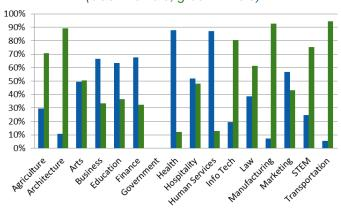
Career Clusters

Seven of the 16 career clusters in CTE lead to many high-skill, high-wage, and high-demand STEM related careers. These include: Agriculture, Architecture, Health, Information Technology, Manufacturing, STEM, and Transportation, Distribution, and Logistics. These career clusters contain programs that prepare students for nontraditional careers.

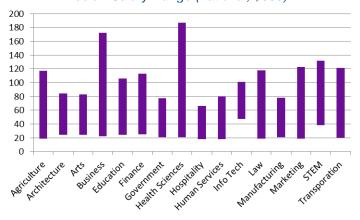
Secondary Enrollment, FY 2014⁹ (blue = female, green = male)



Postsecondary Enrollment, FY 2014⁹ (blue = female, green = male)



Median Salary Range (national, \$000)¹⁰



Fact Sheet Sources

- 1 http://www.census.gov/quickfacts/table/RHI225214/01
- ² https://cdn.americanprogress.org/wp-content/uploads/2015/02/SOC-report1.pdf
- ³ http://www.workingpoorfamilies.org/indicators/
- http://www.workingpoorfamilies.org/wp-content/uploads/2014/02/WPFP_Low-Income-Working-Mothers-
- Report_021214.pdf

 http://nationalequityatlas.org/data-summaries
- ⁶ http://nces.ed.gov/ccd/elsi/tableGenerator.aspx
- http://nces.ed.gov/programs/digest/d14/tables/dt14_306.60.asp
- 8 https://www.acteonline.org/stateprofiles/
- https://perkins.ed.gov/pims/DataExplorer (race not available for clusters)
- 10 http://www.bls.gov/careeroutlook/2015/article/career-clusters.htm