At the secondary level, CTE is delivered through comprehensive high schools or through the 13 Joint Technology Education Districts, which include more than 130 sites. At the postsecondary level, CTE is delivered through 10 community college districts and through private technical colleges. The State Board for Vocational and Technological Education is the agency authorized to receive and distribute Perkins funds.

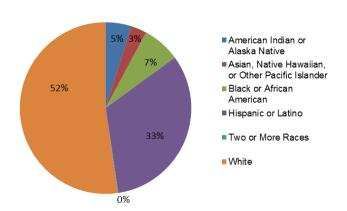
Enrollment

In FY 2012, 89,730 secondary and 139,839 postsecondary students participated in CTE. At the secondary level, 48% were female and 52% were male. At the postsecondary level, 55% were female and 45% were male.

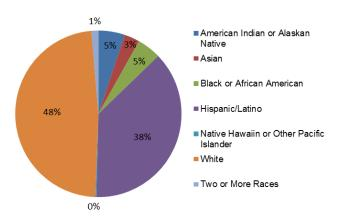
All Secondary Enrollment by Race, FY 2011

1% Shape in the second in the

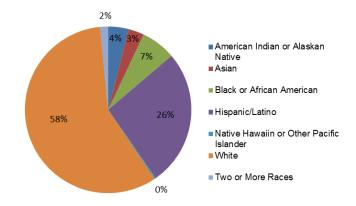
2-Year Postsecondary Enrollment by Race, Fall 2009



CTE Secondary Enrollment by Race, FY 2012



CTE Postsecondary Enrollment by Race, FY 2012



Perkins Funding

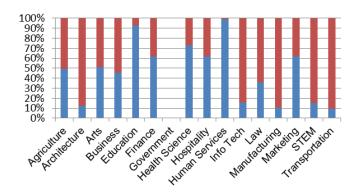
For FY 2014, Arizona's Perkins state grant allocation is estimated to be \$24,934,607, which is \$2,475,390 more than FY 2013 and \$629,369 more than FY 2012. Based on past years, of funds distributed to local recipients, 85% and 15% are expected to be distributed to secondary and postsecondary programs, respectively.

Performance Data for CTE Concentrators, FY 2012

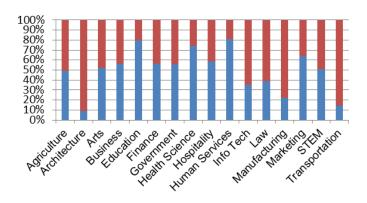
	Secondary		Postsecondary	
% passed the technical skill assessments aligned with industry standards	86%		94%	
% received an industry-recognized credential, certificate, or degree	97%		43%	
% placed or retained in postsecondary education, employment, military service, or advanced training	80%		48%	
	Male	Female	Male	Female
% of CTE students from underrepresented gender who participated in program nontraditional for that gender	26%	36%	24%	32%
% of CTE students from underrepresented gender who completed a program nontraditional for that gender	14%	34%	21%	26%

Career Cluster Enrollment by Gender

Secondary (blue=female, red=male)



Postsecondary (blue=female, red=male)

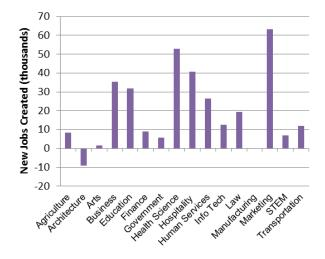


Job Creation to 2018 by Career Cluster

The adjacent chart displays the expected number of jobs created (in thousands) in each of the 16 Career Clusters in Arizona between 2008 and 2018, according to a report by Georgetown University.

Sources

ACTE, CTE State Profiles, https://www.acteonline.org/stateprofiles/ Georgetown University, Career Clusters Report, http://cew.georgetown.edu/clusters NCES, Elementary/Secondary Education System, http://nces.ed.gov/ccd/elsi/, and College and Career Tables Library, Table 35d,



http://nces.ed.gov/datalab/tableslibrary/viewtable.aspx?tableid=8603

Perkins Collaborative Resource Network, Consolidated Annual Reports, http://cte.ed.gov/accountability/reports.cfm, and Perkins Allocations, http://cte.ed.gov/perkinsimplementation/nrg.cfm

State Contact

Jeanne Roberts, Education Program Specialist Arizona Department of Education 1535 W. Jefferson St., Bin #60

Phoenix, AZ 85007

Phone: (602) 364-2211; Email: Jeanne.Roberts@azed.gov